

Data-Driven Solutions for Gun Violence Reduction: A Case Study

Featuring: Utica Police Department, New York

October 30, 2024



This material was supported by Grant No. 15PBJA-23-GK-05525-RURA awarded by the Bureau of Justice Assistance (BJA). BJA is a component of the U.S. Department of Justice Programs. Points of view or opinions contained herein do not necessarily represent the official position or policies of the U.S. Department of Justice.

OVERVIEW

Introductions



Background Information

Key Topics and Questions

Contact Information

Guiding Principles



Customer Focused



Ease of Use



Leverage Technology



Data-Driven



Introductions

Hosts:

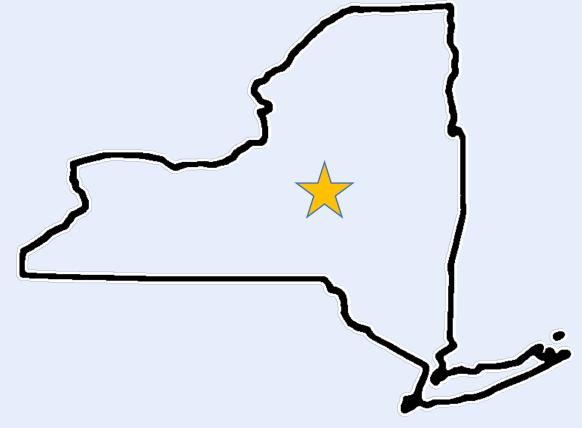
- Mr. Mike Green, Senior Prosecution Advisor, JSS
- Ms. Anna Goedert, Data Scientist, JSS

Special Guests:

- Captain Stanley Fernalld, Utica Police Department
- Tori Watson, Lead Analyst, Mohawk Valley Crime Analysis Center

Background

>Utica Police
Department (NY)



What is your Violent Crime problem?

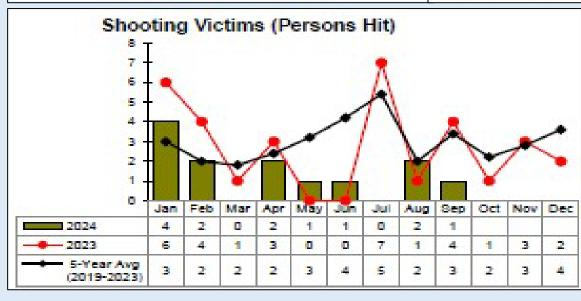


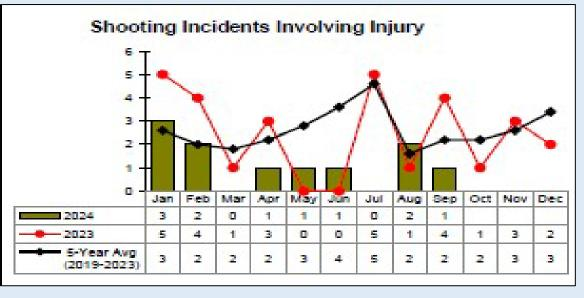
Using The SARA Framework:

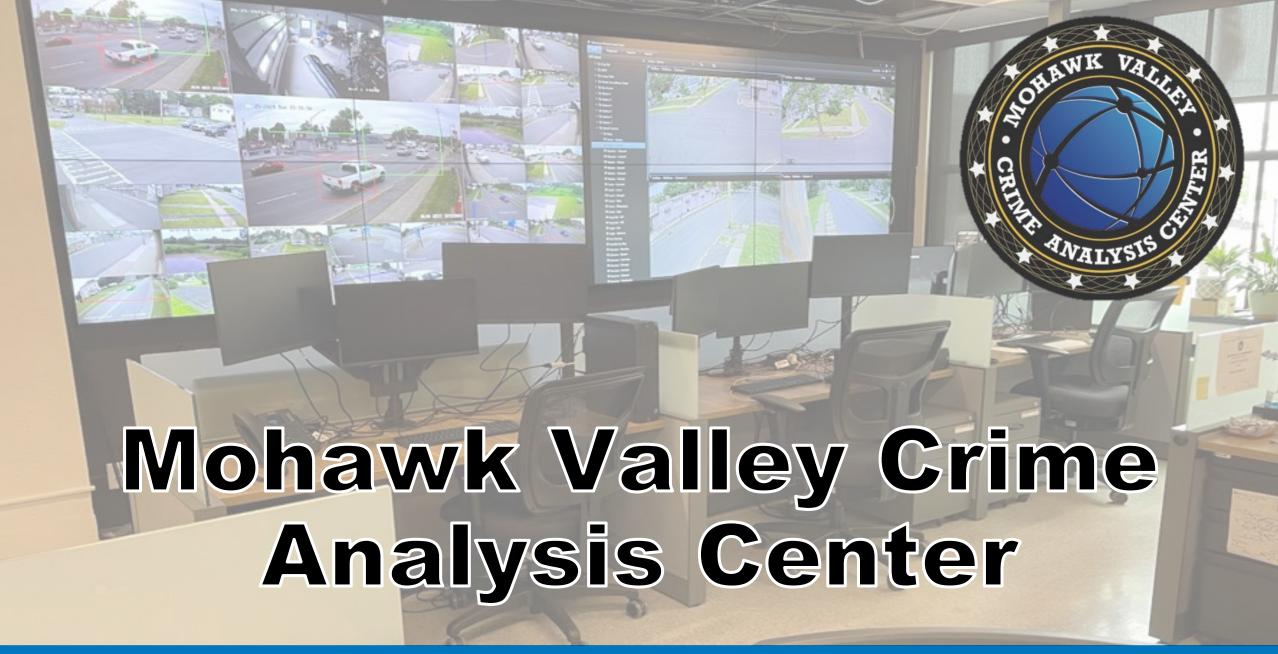
Utica City PD

January - September 2023 vs. 2024 Data reported as of 10/08/2024

				% Change	
	5-Year Average YTD (2019-2023)	2023 YTD	2024 YTD	23 vs. 24	5-Yr. Avg vs. 2024
Shooting Incidents Involving Injury	23	23	11	-52%	-52%
Shooting Victims (Persons Hit)	27	26	13	-50%	-52%
Individuals Killed By Gun Violence	3	3	5	100000	







Violent Crime Strategies Used

Hot Spots

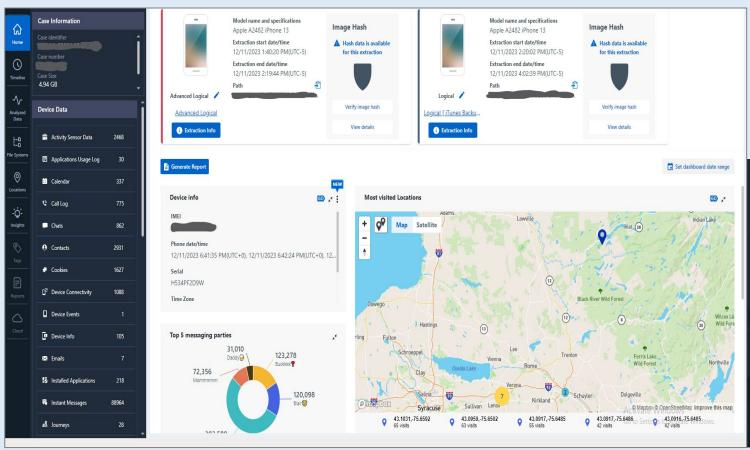
Frequent Offender Identification

Community Strategies

- Partnerships
- Technology Informed Policing



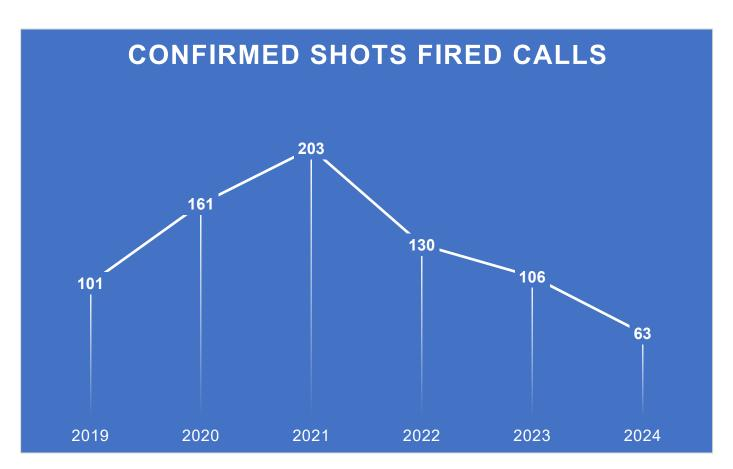
Why Cell Phone Analysis and Why Now?



FY23 Small and Rural Violent Crime Reduction grantee project




Impact On Gun Violence







What's Next?



Contact Information

JSS VCR Team:

info@srtvcr.com

Captain Stanley Fernalld:

sfernalld@uticapd.com

Analyst Tori Watson:

twatson@uticapd.com

Visit our website by scanning the QR code or here:

www.justicestrategies.com/srt-

violent-crime



